Repair Parts Manual IPL Manual YTH25K54 / 96048003401

Please read the operator's manual carefully and make sure you understand the instructions before using the machine.



581 55 01-27



HOW TO USE THIS MANUAL

This manual is designed to provide the customer with a means to identify the parts on his/her tractor when ordering repair parts. The illustrations may or may not represent the actual assemblies; therefore, it is not recommended to use this manual as a guide to assemble or disassemble the tractor. Some hardware and parts are drawn larger in order to more readily identify them.

Each tractor has its own model number.

The model number for your tractor can be found on the fender under the seat.

When ordering parts, always give the following information:

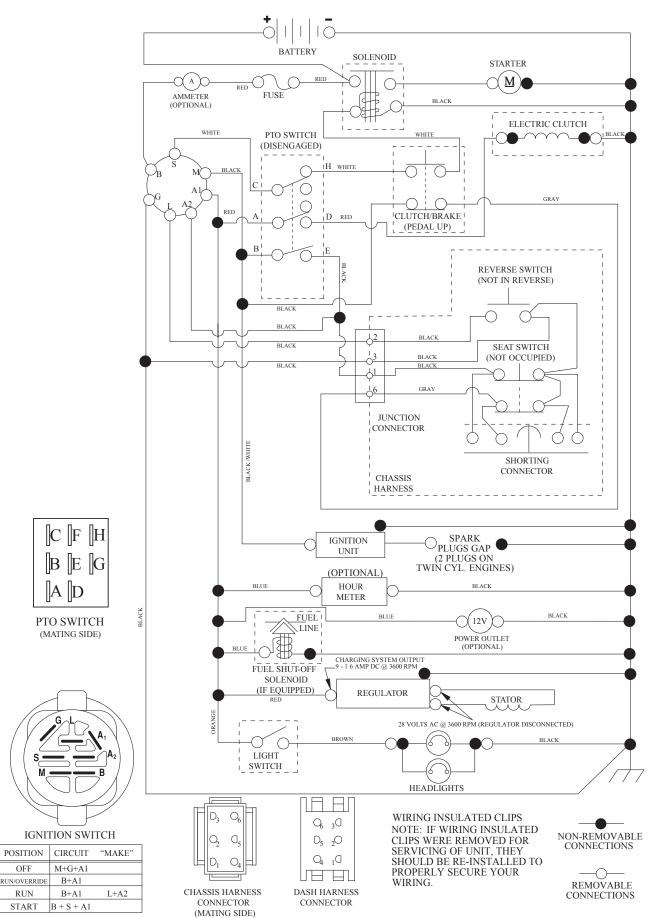
- Product "TRACTOR"
- MODEL NUMBER "YTH25K54" (96048003401)
- Part Number
- Part Description

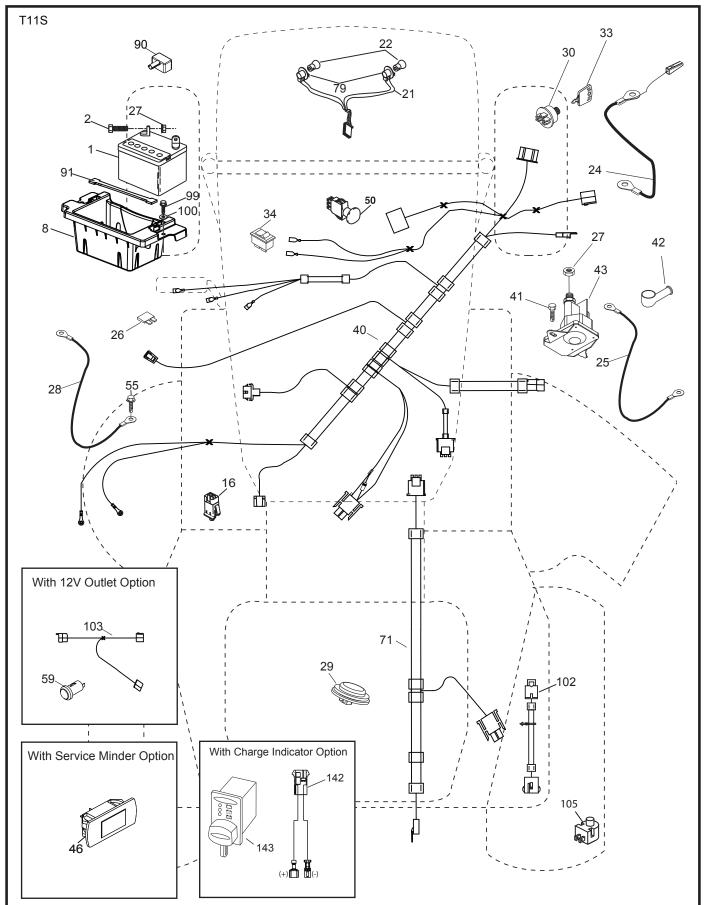
TABLE OF CONTENTS

SCHEMATIC	3
ELECTRICAL	
CHASSIS	
DRIVE	
ENGINE	
STEERING	
MOWER DECK	
MOWER LIFT	
SEAT	17
DECALS	
WARRANTY	

TRACTOR - MODEL NO. YTH25K54 (96048003401), PRODUCT NO. 960 48 00-34 SCHEMATIC

SCH12





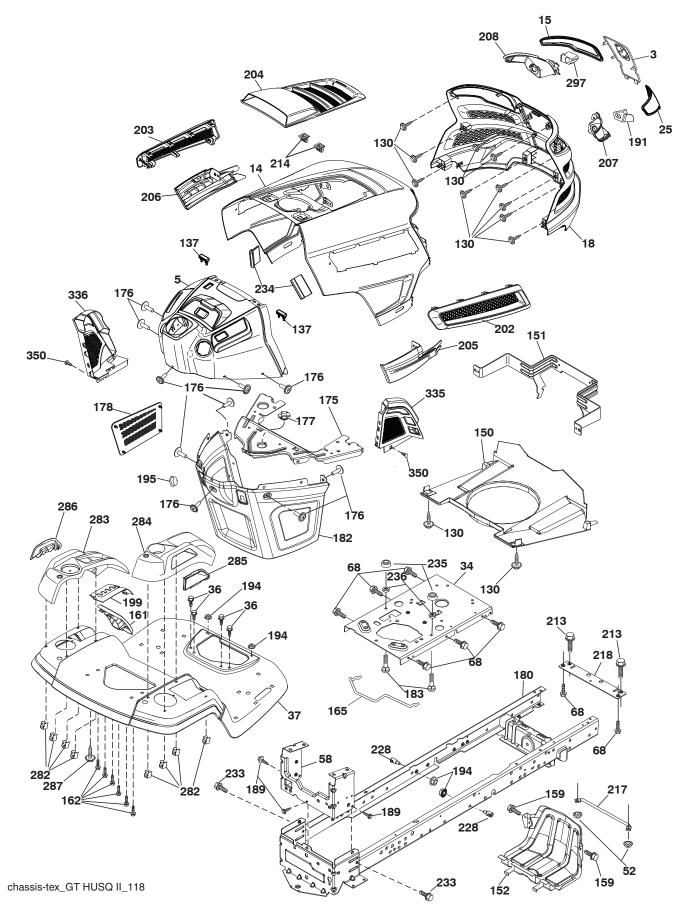
TRACTOR - MODEL NO. YTH25K54 (96048003401), PRODUCT NO. 960 48 00-34 ELECTRICAL

TRACTOR - MODEL NO. YTH25K54 (96048003401), PRODUCT NO. 960 48 00-34 ELECTRICAL

	PART NO.	DESCRIPTION
NO. 1 2 8 16 21 22 24 25 26 27 28 29 30 33 40 41 42 43 46 55 71 79 90 91 99 100	NO. 532 16 34-65 874 76 04-12 532 18 64-91 532 17 61-38 532 40 02-52 532 00 41-52 532 40 02-53 532 41 28-95 532 17 51-58 873 51 04-00 532 14 54-91 532 40 15-45 532 19 33-50 532 41 19-35 532 11 07-12 532 40 11-04 817 72 04-08 532 13 15-63 532 19 25-07 532 40 17-63 532 17 46-51 817 06 05-12 532 17 52-42 532 43 53-95 532 19 02-70	DESCRIPTION Battery Bolt Hex Hd 1/4-20 unc x 3/4 Battery Box Switch Interlock Harness Socket Light w/4152J Bulb, Light # 1156 Cable Battery Cable Starter Fuse Nut Keps Hex 1/4-20 unc Cable Ground Switch Seat Switch Ign Key / Chain Switch Light/Reset Harness Ign. Dash/Lift Screw Thd Cut 1/4-20 x 1/2 Cover Terminal Red Solenoid Gauge Hourmeter Switch PTO Screw Thdrol 5/16-18 x 3/4 Harness Ign Chassis/Lift Socket Asm Bulb Twistlock Cover Terminal Battery Strap Battery Screw Hexwsh Thdrol 1/4-20 x 3/4 Washer 9/32 x 7/8 x 16 Ga. Harness Pigtail K46 Tex ROS
105	532 40 75-68	Switch Reverse Tufftorq Pedal

NOTE: All component dimensions given in U.S. inches 1 inch = 25.4 mm

TRACTOR - MODEL NO. YTH25K54 (96048003401), PRODUCT NO. 960 48 00-34 CHASSIS



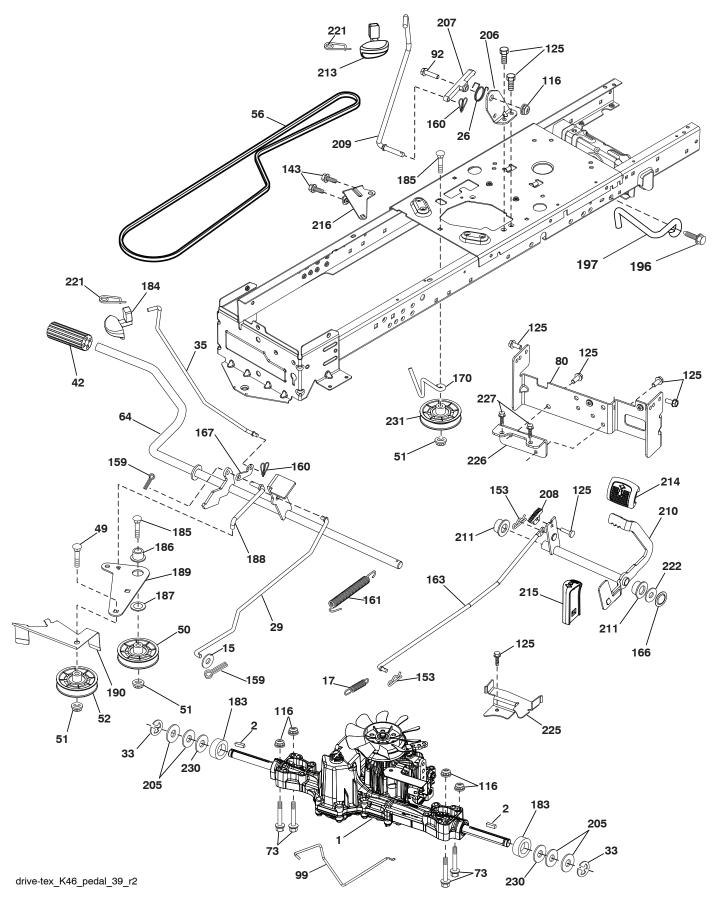
TRACTOR - MODEL NO. YTH25K54 (96048003401), PRODUCT NO. 960 48 00-34 **CHASSIS**

KEY NO.	PART NO.	DESCRIPTION
3	532 44 44-81	Applique Desk April
5 14	532 43 74-72 532 44 11-77	Dash Asm Hood
15	532 43 97-33	Lens LH
18	532 44 06-53	Grille
25	532 44 33-85	Lens RH
34	580 91 08-01	Plate Engine
36	817 06 05-12	Screw 5/16-18 x 3/4
37	532 44 11-78	Fender
52	873 68 05-00	Nut Lock 5/16-18
58	532 41 22-80	Drawbar, Upper
68 130	817 49 05-08 532 41 63-58	Screw 5/16-18 x 1/2 Screw #10 x 0.750
	532 40 75-90	Bumper Dash
	532 43 97-74	Duct Heat Hood
	532 43 66-70	Bracket Pivot Hood
	532 43 98-70	Shield Browning/Debris
	817 00 06-12	Screw 3/8-16 x 3/4
	532 43 97-81	Console Fuel Window
162	532 14 24-32	Screw Hex Wsh Hi-Lo 1/4 x 1/2
165	532 19 68-26	Bracket Support Tank
	532 19 63-04	Crossmember
176	532 40 07-76 532 19 52-27	Screw 10-24 x 5/8 Rnd Qdrx Bushing Steering
	532 19 97-82	Cargo Asm.
180		Chassis
182		Dash Lower
183	874 52 05-20	Bolt 5/16-18 x 1-1/4 Full Thd.
189		Screw 5/16-18 x 3/4
191	532 43 74-55	Insert Reflective RH
	873 90 05-00	Nut Lock Hex Flange 5/16-18
195	532 40 41-37	Plug Hold Dash Lower

KEY NO.	PART NO.	DESCRIPTION
199 202 203 204 205 206 207 208 213 214 217 218 228 233 234 235 236 282 283 284 285 286 287	532 41 34-85 532 43 97-28 532 43 97-27 532 44 397-27 532 44 397-30 532 43 97-30 532 43 97-30 532 43 97-34 532 43 97-35 874 76 05-12 532 19 91-45 532 40 91-67 532 19 63-95 532 19 51-61 532 19 65-39 532 40 47-42 532 40 61-29 873 93 05-00 532 41 41-10 532 43 98-61 532 43 98-23 532 41 63-15 532 41 63-17 817 60 04-06	Plate Deck Lift Vent Side Hood RH Vent Side Hood LH Vent Hood Top Skirt Hood Side RH Skirt Hood Side LH Bezel RH Bezel LH Bolt Hex Hd 5/16-18 unc x 3/4 Clip Retainer Rod Pivot Hood Stop Stud Fastner Bolt Shoulder Bumper Hood Spacer Fender Nut Lock 5/16-18 unc Clip Console Deck Lift Console Deck Lift Console Insert RH Console Insert LH Screw Hex Washead 1/4-20 x 3/8
336	532 43 74-56 532 44 82-04 532 44 53-09 532 44 51-43 532 40 09-44	Insert Reflective LH Cover Lower Dash RH Cover Lower Dash LH Clip Kit Bumper

NOTE: All component dimensions given in U.S. inches 1 inch = 25.4 mm

TRACTOR - MODEL NO. YTH25K54 (96048003401), PRODUCT NO. 960 48 00-34 DRIVE

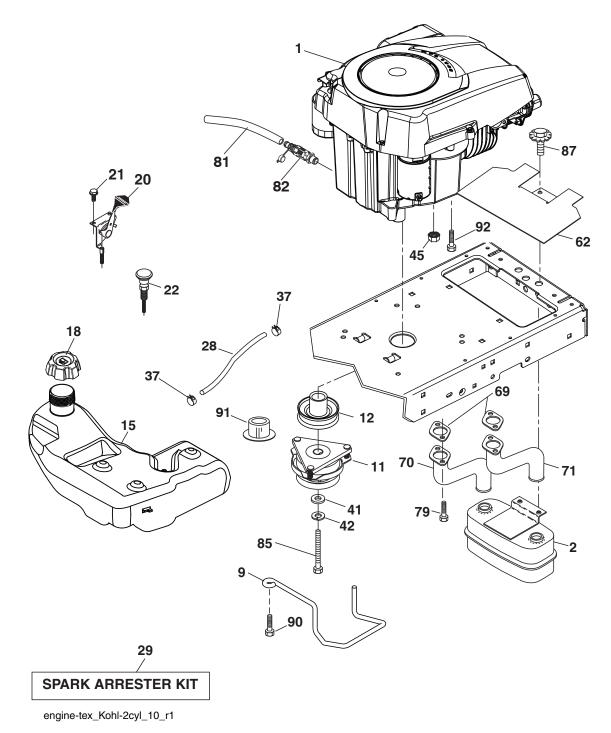


TRACTOR - MODEL NO. YTH25K54 (96048003401), PRODUCT NO. 960 48 00-34 DRIVE

KEY PART NO. NO.		DESCRIPTION	KEY NO.	PART NO.	DESCRIPTION
1 – – –		Transaxle, TUFFTORQ K46BT (426120) (Order parts from trans- axle manufacturer.)	183 184 185	532 13 70-57 532 44 14-55 872 11 06-22	Spacer Split Handle Parking Brake Bolt 3/8 - 16 x 2-3/4 Gr. 5
2 532 12		Key	186	532 19 43-21	Spacer Retainer
		Washer 13/32 x 13/16 x 16 Ga.	187	819 13 32-10	Washer
		Spring, Brake	188	532 19 43-23	Link Clutch Ground Drive
		Spring Return Cruise	189	532 19 43-17	Bellcrank Ground Drive
29 532 40		Rod, Brake	190	532 19 43-18	Keeper Bellcrank Ground Drive
33 812 00	00-01	Ring E	196	817 00 06-16	Screw 3/8-16 x 1
35 532 43		Rod, Brake, Park	197	532 19 58-04	Bracket Clutch Anti-Rotation
42 532 12	2 48-72	Cover, Foot Pedal	205	532 12 17-48	Washer
49 872 11	06-14	Bolt	206	532 19 78-67	Bracket Mount Latch Cruise
50 532 19	9 43-27	Pulley Idler Flat	207	532 19 78-68	Latch Control Cruise
	06-00	Lock Nut 3/8-16	208	532 19 78-69	Gear Sector Control Cruise
	9 43-26	Idler V-Groove	209	532 19 95-92	Rod Control Cruise
		V-Belt, Drive	210	532 40 09-80	Rocker Asm. Pedal Control
		Shaft Asm. Pedal Brake Control	211	532 12 01-83	Bearing Nylon
		Bolt 5/16-18 x 2-1/2 Gr. 5	213	532 40 31-19	Knob Control Cruise
		Strap Torque	214	532 42 12-63	Pedal Forward
		Bolt Fin Hex 5/16-18 unc x 1.25	215	532 40 17-23	Pedal Reverse
		Spring Rod Bypass	216	532 19 61-31	Bracket Pulley Idler
		Nut Lock Hex Flange 5/16-18	221	532 40 31-87	Retainer Spring Clip Handle
		Screw 5/16-18 x 3/4	222	879 21 20-10	Washer 21/32 x 1-1/4 x 10 Ga.
		Screw Thdrol 5/16-18 x 1/2	225	532 40 33-19	Keeper Belt Trans.
		Retainer Spring	226	532 40 15-64	Bracket Mount Touque
		Pin Cotter 1/8 x 3/4	227 230	817 49 05-12 532 18 89-67	Screw Thdrol 5/16-18 x 3/4 Washer
		Retainer Clip	230	532 10 89-07	Idler V-Groove Pulley
		Spring, Return, Clutch	231	552 40 72-67	Idler V-Groove Fulley
		Rod Pedal Control			
		Nut Push .625	NOT		
		Latch Brake Parking		1 inch = 25.4	It dimensions given in U.S. inches
170 532 41	34-30	Keeper Belt Centerspan		1 1011 = 20.4	11111

9

TRACTOR - MODEL NO. YTH25K54 (96048003401), PRODUCT NO. 960 48 00-34 ENGINE

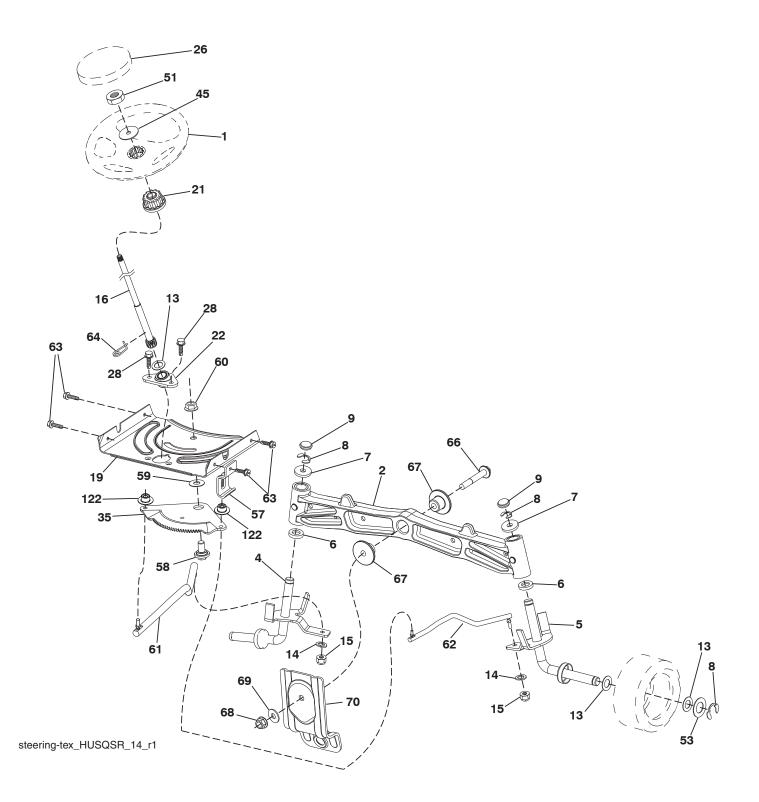


TRACTOR - MODEL NO. YTH25K54 (96048003401), PRODUCT NO. 960 48 00-34 ENGINE

	PART NO.	DESCRIPTION
	NO.	
1		Engine Kohl Model No. SV730-3022 (438339)
0	E00 44 E0 60	(Order parts from engine manufacturer.)
2 9	532 44 59-62	Muffler Keeper Belt Engine
9 11		Keeper Belt Engine Clutch Electric
12	532 40 00-08	
12	532 40 50-97 532 43 80-80	Pulley Engine Tank Fuel
15 18		
20	532 43 92-08 532 18 29-37	
21 22		
22		
20 29		
29 37		Clamp Hose
41	532 12 54-87	Washer 1-1/2 OD x 15/32 ID x .250
	810 04 07-00	Washer Lock 7/16
45	873 51 04-00	
43 62	532 43 40-17	
69		
70		Tube Exhaust LH
70		Tube Exhaust RH
79		
81	532 14 84-56	Tube Drain Oil Easy
82	532 42 82-87	
85	532 17 39-37	
87	532 17 18-77	Bolt 5/16-18 x 3/4
90		Screw 3/8-16 x 1
91		Bushing
92	817 12 06-16	Screw 3/8-16 x 1 SMGML Tap
01		

NOTE: All component dimensions given in U.S. inches 1 inch = 25.4 mm

For engine service and replacement parts, call the toll free number for your engine manufacturer listed below: Kohler Co. 1-800-544-2444 TRACTOR - MODEL NO. YTH25K54 (96048003401), PRODUCT NO. 960 48 00-34 STEERING ASSEMBLY

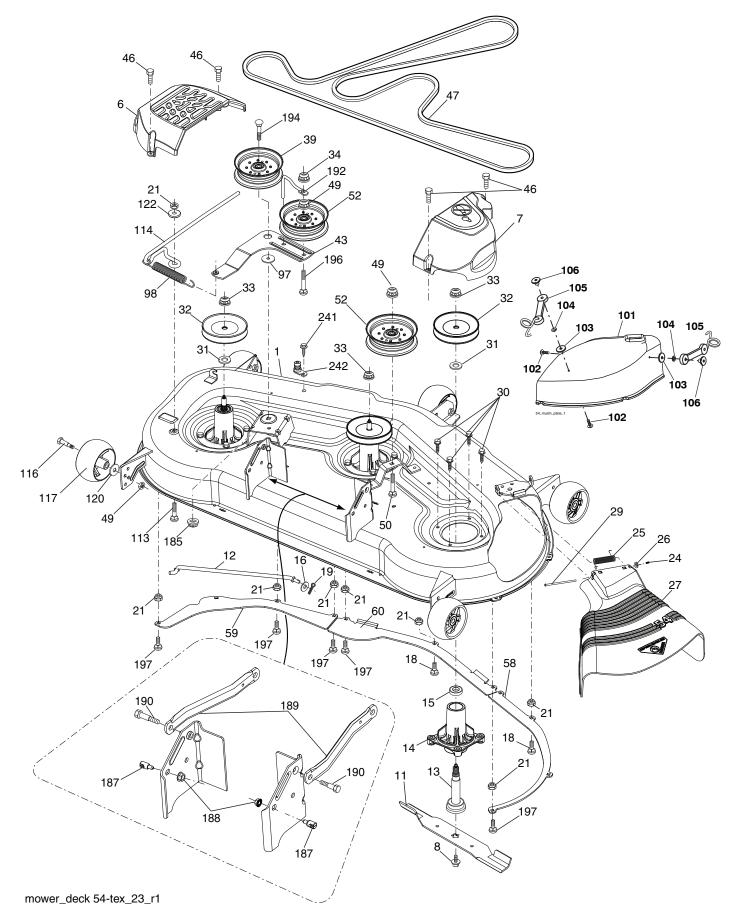


TRACTOR - MODEL NO. YTH25K54 (96048003401), PRODUCT NO. 960 48 00-34 STEERING ASSEMBLY

	PART NO.	DESCRIPTION
1	532 43 97-40	Wheel, Steering
2	532 19 59-68	Axle Asm., Front
4	532 40 30-87	Spindle Asm., LH
5	532 40 30-88	Spindle Asm., RH
6 7	532 12 49-31	Bearing, Race Thrust Harden
8	532 12 17-48 812 00 00-29	Washer 25/32 x 1-5/8 x 16 Ga. Ring, Klip #T5304-75
9	532 12 12-32	Cap, Spindle
13	532 12 17-49	Washer 25/32 x 1-1/4 x 16 Ga.
14	810 04 06-00	Washer, Lock Hvy Hlcl Spr 3/8
15	873 54 06-00	Nut, Crown Lock 3/8-24 unf
16	532 40 82-19	Shaft Steering
19	532 19 47-29	Plate Steering
21		Adapter, Wheel Steering
22		Strg. Supt. lower
26		Insert, Wheel Steering
28		Screw 3/8-16 x 3/4
35	532 19 47-32	Gear, Sector Plate
45	819 18 38-12	Washer 9/16 x 2-3/8 x 12 Ga.
51 53	873 94 08-00 532 18 89-67	Nut Hex Jam Toplock 1/2-20 unf Washer Hardened .793x1.637x.060
57	532 19 72-46	Bracket Upstop
58	532 19 47-47	Bolt Shoulder Sector Pivot CFM
59	532 19 47-48	Washer Thrust Sector Steering
60	873 97 10-00	Nut Flange Lock 5/8-11
61	532 19 47-40	Draglink LH
62	532 19 47-41	Draglink, RH
63		Screw 5/16-18 x 3/4
64		Retainer Clip Spring Steering
66		Bolt Hex Fghd 7/16-14 x 3 Serr
67		Bushing PM Front Axle
68 60		Nut Lock Flange 7/16-14 Gr. 5 Washer 1.5 x .505 x .118
69 70	532 19 91-62 532 19 61-97	Bracket Deck Susp. Front
122	532 44 49-62	Cap Gear Sector
122	502 77 75-02	oup dour decidi

NOTE: All component dimensions given in U.S. inches 1 inch = 25.4 mm

TRACTOR - MODEL NO. YTH25K54 (96048003401), PRODUCT NO. 960 48 00-34 MOWER DECK

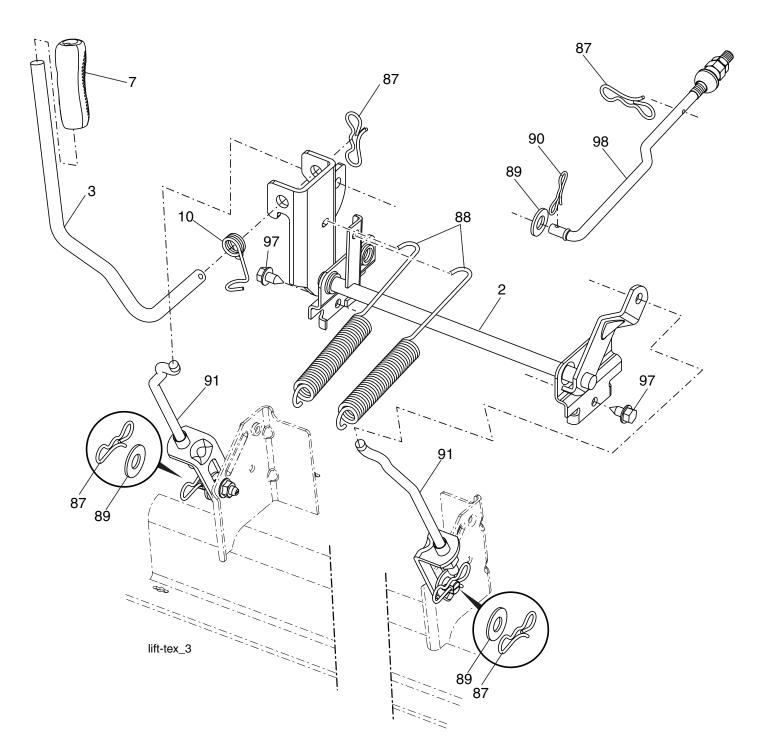


TRACTOR - MODEL NO. YTH25K54 (96048003401), PRODUCT NO. 960 48 00-34 MOWER DECK

KEY NO.	PART NO.	DESCRIPTION		PART NO.	DESCRIPTION
1 6 7	532 44 50-61 532 19 60-66 532 19 71-81	Deck Weldment Mower Cover Mandrel LH Cover Mandrel RH	98 101	532 19 61-05 532 18 72-98	Spring Drive Cover Mulch
8	532 19 71-81	Bolt 7/16 Asm. Blade	102 103	871 08 10-10 819 06 12-16	Screw 10-24 x 5/8 Washer #10
11	532 18 72-56	Blade Bagging	103		Washer #10
	532 18 72-55	Blade Mulching	105	532 16 07-93	Latch Asm.
12	532 40 48-51	Rod Anti Sway	106	532 12 50-04	Nut .327/.304 #10-24
13	532 18 72-91	Shaft Asm. w/Lower Bearing	113	872 11 05-08	Bolt Rdhd Sqnk 5/16-18 x 3/4
14	532 18 72-81	Housing, Mandrel	114		Rod Tension Relief
16	819 13 13-12	Washer 3/8	116	532 19 34-06	Bolt, Shoulder
15	532 11 04-85	Bearing, Ball, Mandrel	117		Gauge Wheel
18	872 14 05-05	Bolt Carriage 5/16-18 x 5/8		819 13 20-12	Washer 13/32 x 1-1/4 x 12 Ga.
19	532 19 42-08	Pin Cotter 5/16 Bowtie		532 18 75-57	Bushing Tension Relief
21	873 68 05-00	Nut, Crownlock 5/16-18 unc		873 90 07-00	Nut Lock Flange 7/16-14 Gr. 5
24	532 10 53-04	Cap Sleeve	187		Stud Fastener w/"D" Anti-Rotation
25	532 17 81-02	Spring, Torsion	188	873 90 05-00	Nut Lock Hex Flange 5/16-18
26 27	532 11 04-52 532 18 89-38	Nut, Push Deflector Shield	189	532 19 51-85	Arm Susp. Mower Rear Bolt Shoulder
29	532 13 14-91	Rod, Hinge	190 192	532 19 65-39 532 19 84-68	Keeper Belt Idler
30	532 17 39-84	Screw, Thdroll Washer Head	192	874 49 07-36	Bolt Carr Sqnk 7/16-24 x 2
31	532 18 76-90	Washer, Spacer Mower Vented	194	872 14 06-20	Bolt Rdhd 3/8-16 x 2-1/2 Gr. 5
32	532 15 35-35	Pulley, Mandrel	197	872 14 05-08	Bolt Rdhd Sqnk 5/16-18 unc x 1
33	532 40 02-34	Nut, Flg. Top Lock	241	532 15 29-27	Screw TT #10-32.5. 3/8 Flange
34	873 68 06-00	Nut Crownlock 3/8-16 unc	242	532 41 55-98	Port Washout
39	532 19 73-80	Pulley, Idler, 4.50		532 41 64-05	Coupling
43	532 19 60-65	Arm, İdler		532 18 72-92	Mandrel Asm. Service Mandrel
46	532 13 77-29	Screw, Thdroll. 1/4-20 x 5/8			Assembly (Includes housing, shaft
47	532 19 61-03	Belt Deck Drive			assembly, and bearing only - pul-
49	873 90 06-00	Nut, Lock Flg. 3/8-16 unc			ley/nut/washer and blade bolt/
50	872 11 06-16	Bolt Rdhd Sqnk 3/8-16 unc x 2			washers not included)
52	532 19 73-79	Pulley Idler		532 41 82-29	Replacement Mower, Complete
58	532 18 73-42	Baffle Right			
59	532 18 73-44	Baffle Left	NOT		
60 97	532 18 76-07 532 17 85-15	Baffle Center Washer Hardened	NUT		nt dimensions given in U.S. inches
97	552 17 65-15	Washer Maluelleu		1 inch = 25.4	F 111111

15

TRACTOR - MODEL NO. YTH25K54 (96048003401), PRODUCT NO. 960 48 00-34 **MOWER LIFT**



KEY NO.	PART NO.	DESCRIPTION
2	532 42 20-27	Shaft Asm., Lift
3	532 19 52-31	Lever Asm., Lift RH
7	580 96 23-01	Grip, Lever
10	532 19 63-14	Spring Torsion
87	532 19 42-09	Pin Cotter 7/16 Bow Tie Lock
88	532 41 07-10	Spring Lift Assist
89	819 19 19-12	Washer Clear Zinc

KEY PART NO. NO.

90

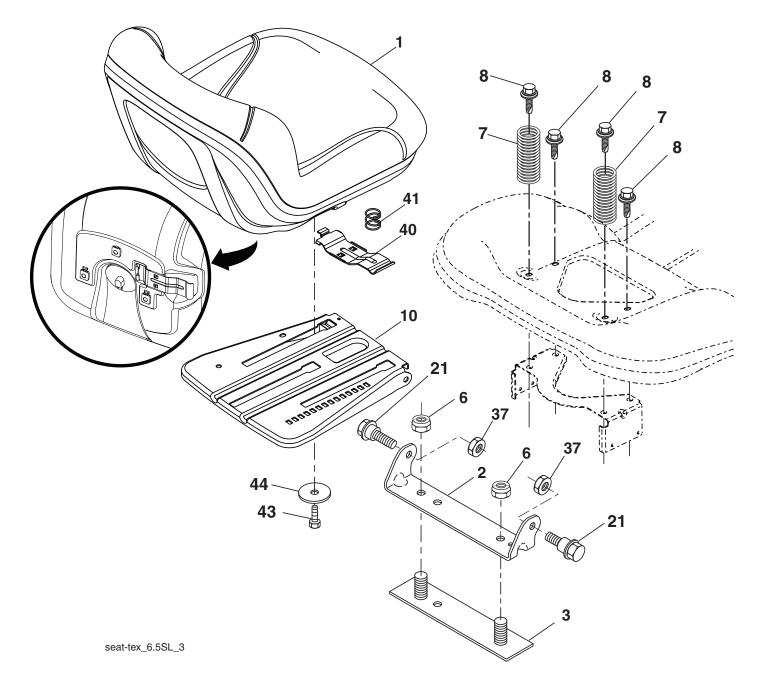
DESCRIPTION

532 19 42-08	Pin Cotter 5/16 Bow Tie Lock
532 19 42-08	Pin Cotter 5/16 Bow Tie Lock

- Link Lift Susp Mower Rear Screw 3/8-16 x 3/4 91 532 40 34-07
- 817 00 06-12 97
- 98 532 19 52-64 Link Lift Susp. Front Mower

NOTE: All component dimensions given in U.S. inches 1 inch = 25.4 mm

TRACTOR - MODEL NO. YTH25K54 (96048003401), PRODUCT NO. 960 48 00-34 SEAT ASSEMBLY



KEY	PART
NO.	NO.

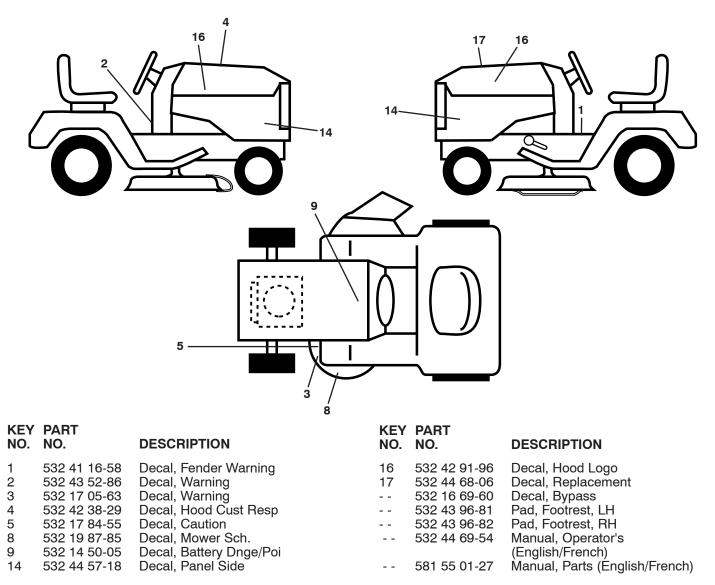
DESCRIPTION

532 43 98-22	Seat
532 18 01-66	Bracket Pivot Fender
532 14 06-75	Strap, Asm Fender
873 80 06-00	Nut, Lock w/Ins. 3/8-16 unc
532 12 41-81	Spring, Seat Cprsn
532 17 18-77	Bolt 5/16-18 unc x 3/4 w/Sems
532 19 69-77	Pan, Seat
532 17 18-52	Bolt, Shoulder 5/16-18
	532 18 01-66 532 14 06-75 873 80 06-00 532 12 41-81 532 17 18-77 532 19 69-77

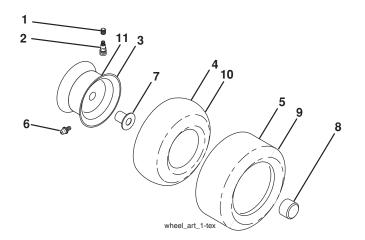
KEY NO.	PART NO.	DESCRIPTION
37	873 80 05-00	Nut, Lock 5/16-18 unc
40	532 19 76-61	Handle Slide Seat
41	532 19 82-00	Spring Latch Seat
13	974 76 06 12	Bolt 3/9 16 x 3/4

- 874 76 06-12 Bolt 3/8-16 x 3/4 43 Washer 13/32 x 2-3/8 x 12 Ga. 44 819 13 38-12
- **NOTE:** All component dimensions given in U.S. inches 1 inch = 25.4 mm

TRACTOR - MODEL NO. YTH25K54 (96048003401), PRODUCT NO. 960 48 00-34 DECALS



WHEELS AND TIRES



	PART NO.	DESCRIPTION		
1	532 05 91-92	Cap, Valve, Tire		
2	532 06 51-39	Stem, Valve		
3	532 13 83-36	Rim Assembly, Front		
4	532 05 99-04	Tube, Front (Service Item Only)		
5	532 10 62-22	Tire, Front		
6	532 12 49-57	Fitting, Grease (Front Wheel Only)		
7	532 12 49-59	Bearing, Flange (Front Wheel		
		Only)		
8	532 17 50-39	Cap, Axle		
9	532 13 84-68	Tire, Rear		
10	532 12 49-26	Tube, Rear (Service Item Only)		
11	532 13 83-37	Rim Assembly, Rear		
	532 14 43-34	Sealant, Tire (10 oz. Tube)		
NOT	NOTE: All component dimensions given in U.S. inches 1 inch = 25.4 mm			

Husqvarna[®]

Consumer Wheeled Products - Limited Warranty

Husqvarna warrants to the original retail purchaser that this Husqvarna® product is <u>free from defects in material or workmanship</u> under normal use and maintenance from the date of retail purchase for the applicable Warranty Period shown on <u>Exhibit A</u>. This Limited Warranty may not be transferred to any subsequent purchaser of this Husqvarna® product. Certain components (e.g., engines and transmissions) are excluded from coverage, and other limitations apply, as described in this document. Husqvarna will repair or replace at its discretion, any defective product or part covered by the Limited Warranty, free of charge at any authorized Husqvarna Servicing Dealer/Center using original OEM Husqvarna replacement parts, subject to the limitations and exclusions described below. Husqvarna does not offer an over-the-counter exchange program.

DISCLAIMERS, LIMITATIONS AND EXCLUSIONS

1. **WARRANTY DISCLAIMER.** THIS LIMITED WARRANTY IS THE SOLE EXPRESS WARRANTY PROVIDED BY HUSQVARNA AND THERE ARE NO WARRANTIES WHICH EXTEND BEYOND THE DESCRIPTION ON THE FACE HEREOF, EXCEPT AS MAY BE PROVIDED BY LAW. THIS WARRANTY IS GIVEN <u>ONLY</u> BY HUSQVARNA, AND MAY BE MODIFIED ONLY BY HUSQVARNA. THIS LIMITED WARRANTY IS THE FINAL EXPRESSION OF OUR AGREEMENT, AND IS A COMPLETE AND EXCLUSIVE STATEMENT OF THE TERMS OF THAT AGREEMENT. THIS LIMITED WARRANTY GIVES YOU SPECIFIC LEGAL RIGHTS, AND YOU MAY ALSO HAVE OTHER RIGHTS WHICH VARY BASED ON LOCALITY

2. **LIMITED DURATION.** ANY WARRANTY THAT MAY BE IMPLIED BY LAW (INCLUDING ANY IMPLIED WARRANTY OF FITNESS FOR A PARTICULAR PURPOSE OR USE AND IMPLIED WARRANTY OF MERCHANTABILITY) IS LIMITED TO THE DURATION OF THE APPLICABLE WARRANTY PERIOD UNDER THIS LIMITED WARRANTY. SOME LOCALITIES DO NOT ALLOW LIMITATIONS ON HOW LONG AN IMPLIED WARRANTY LASTS, SO THE ABOVE LIMITATIONS MAY NOT APPLY TO YOU.

3. EXCLUSIVE REMEDIES. SOME LOCALITIES, INCLUDING THE PROVINCE OF QUEBEC, DO NOT ALLOW THE EXCLUSION OR LIMITATION OF LIABILITY FOR INJURY TO PERSON OR FOR DAMAGES RESULTING FROM THE FAULT OF THE MANUFACTURER AND/OR THE EXCLUSION OR LIMITATION OF INCIDENTAL OR CONSEQUENTIAL DAMAGES. AS SUCH, SOME OF THE FOLLOWING LIMITATIONS MAY NOT APPLY TO YOU. THE ABOVE REMEDIES ARE THE EXCLUSIVE REMEDIES FOR ANY BREACH OF THIS LIMITED WARRANTY. NO OTHER REMEDY, INCLUDING, BUT NOT LIMITED TO ANY SPECIAL, INCIDENTAL, INDIRECT OR CONSEQUENTIAL DAMAGES, FOR LOST PROFITS, LOST SALES, INJURY TO PERSON OR PROPERTY, OR ANY OTHER INCIDENTAL OR CONSEQUENTIAL LOSS SHALL BE AVAILABLE, AND ALL SUCH DAMAGES ARE HEREBY DISCLAIMED.

4. Engines, Transmissions and certain other components are NOT covered. This Limited Warranty does not cover any of the following:

(a) *Engines and Attachments*.Except where otherwise indicated on <u>Exhibit A</u>, all Engines and Attachments are not covered by this Limited Warranty. In most cases, these items are NOT manufactured by Husqvarna in which case they may be covered separately by their respective manufacturer's warranties if one is provided and included with the product at the time of purchase. All such claims must be submitted and sent to the appropriate manufacturer or as otherwise directed in those separate warranties. Husqvarna is not authorized to handle warranty adjustments or repairs on engines manufactured by Briggs & Stratton, Honda, Kawasaki, or Kohler (with the exception of models equipped with LCT engines). Husqvarna does not assume any warranty obligation of the other manufacturers' engines under this Limited Warranty.

(b) *Transmissions*. Except where otherwise indicated on <u>ExhibitA</u>, Transmission / Transaxle (including Drive Systems) are not covered by this Limited Warranty. In most cases, these items are NOT manufactured by Husqvarna in which case they may be covered separately by their respective manufacturer's warranties if one is provided and included with the product at the time of purchase. The following transmission / transaxle manufacturers, Dana, Hydro-Gear, Tuff-Torq provide a warranty for the transmission / transaxle to the ultimate purchaser or to Husqvarna. Husqvarna will assign the transmission / transaxle manufacturer's warranty or any rights thereof to the original purchaser of the unit. To obtain transmission / transaxle warranty service, first contact the retailer who you purchased the unit from. Should you require assistance or have any questions concerning transmission / transaxle warranty coverage, contact Husqvarna directly at our website www.husqvarna.com or call 800-487-5951 (US) or 800-805-5523 (Canada) for an authorized Husqvarna service provider. All such claims must be submitted and sent to the appropriate manufacturer or as otherwise directed in those separate warranties. Husqvarna is not authorized to handle warranty adjustments or repairs on transaxles. Husqvarna does not assume any obligations under this Limited Warranty for the above listed manufacturers (for exceptions - see <u>Exhibit</u> A).

(c) *Expendable Parts*. This Limited Warranty does not cover general maintenance parts and items ("<u>Expendable Parts</u>"), including without limitation spark plugs, bulbs, filters, lubricants, starter cords, belts, blades, and blade adapters.

(d) *Emissions Control Components*. This Limited Warranty does not cover <u>Emissions control</u> equipment and components to the extent regulated by the U.S. Environmental Protection Agency or similar state, provincial or federal agencies. Such equipment and components are covered by a separate emission control warranty statement supplied with your new product. Please consult this separate warranty statement for details.

5. Any COMMERCIAL, INSTITUTIONAL, AGRICULTURAL, INDUSTRIAL, INCOME PRODUCING, or RENTAL use will result in either No Warranty or a Shortened Warranty Period. Depending on the product, there is either NO WARRANTY (whether statutory, contractual or otherwise) or a reduced warranty if the product is used for commercial, institutional, agricultural, industrial, income producing, or rental purposes and, in such circumstances, this Limited Warranty is offered instead of and replaces any warranty regime provided for by law. Please refer to Exhibit A.

6. Reconditioned or Refurbished Products have a 30 Day Limited Warranty. Under this Limited Warranty, Certified Factory Reconditioned or Refurbished products have a 30 Day Limited Warranty for parts and labor for Non-Commercial Use. Products are only reconditioned at the Husquarna Factory.

7. **Owner's (Your) Responsibilities.** To preserve your rights under this Limited Warranty, you must exercise reasonable care and use of the product, including, following the preventative maintenance, storage, fuel and oil usages as prescribed in the enclosed operator's manual. For example, the following items are the Owner's responsibility and are **not** covered by this Limited Warranty:

- a. Set-up and pre-delivery service, and engine tune-ups;
- b. Adjustments after the first (30) thirty days of purchase and beyond, such as throttle cable, belt guides adjustments; and
- c. Preventative maintenance as outlined in the operator's manual.

In addition, you must cease using the product immediately upon any failure or damage. The product should be taken to an authorized Husqvarna servicing dealer prior to any further use.

8. **Damages resulting from normal aging, wear and tear or neglect are NOT covered.** The Limited Warranty does not cover damage other than that resulting from defects in material or workmanship. The following are NOT considered defects in material or workmanship, and therefore are NOT covered.

- (a) Abrasion to mower decks;
- (b) Tires damaged by external punctures;
- (c) Natural discoloration of materials due to ultraviolet light;
- (d) Damage to cutting equipment by way of contact with, rocks, or other non-approved materials and/or structures;

In addition, this Limited Warranty does not cover damages, malfunctions or failures resulting from abuse or neglect of the product related to or including any of the following:

- (e) Failure to provide or perform required maintenance services as prescribed in the operator's manual;
- (f) Abuse, misuse, neglect, modifications, alterations, normal wear, improper servicing, use of unauthorized attachments, Lack of lubrication or engine failure, due to the use of oils that do not meet Engine manufacturer's specifications;
- (g) Use of gasohol, containing methanol (wood alcohol). Gasohol which contains a maximum 10% ethanol (grain alcohol) or 15% MTBE (methyl/tertiary/butyl/ether) is approved;
- (h) Use of ether or any starting fluids;
- (i) Pressure cleaning or steam cleaning the product;
- (j) Use of spark plugs other than those meeting emission performance requirements listed in the operator's manual;
- (k) Tampering with engine speed governor or emission components, or running engines above specified and recommended engine speeds as listed in your operator's manual;
- (1) Operation of the unit with improperly installed/removed or modified cutting shields, guards, or safety devices;
- (m) Any removed/damaged air filter, excessive dirt, abrasives, salt water, moisture, corrosion, rust, varnish, stale fuel, or any adverse reaction due to incorrect storage procedures;
- (n) Failures due to improper set up, pre-delivery service or repair service by anyone other than an authorized Husqvarna servicing dealer during the warranty period;
- (o) Dirt contaminated grease or oil, use of incorrect type of greases or oils, failure to comply with recommended greasing intervals, water or moisture damage, and/or improper storage;
- (p) Sprayers pumping or spraying caustic or flammable materials, lack of or broken strainers; or
- (q) Continued use of product, after initial operational problem or failure occurs.

9. Reinforced Stamped (Armor Protected) 10 Year Limited & Fabricated Limited Lifetime, Deck Warranties. These Limited Warranties are for the deck shell only – mechanical components/parts such as belts, pulleys, spindle housings, bearings, blades, rods, height adjusters, caster/anti scalp wheels etc... are NOT covered. The Limited Lifetime Warranty does not cover damage other than that resulting from defects in material or workmanship. The following are NOT covered:

- (a) Abrasion to mower decks, including sand wear;
- (b) Damage to cutting equipment by way of contact with, rocks, or other non-approved materials and/or structures;
- (c) Rust and corrosion; and
- (d) Natural discoloration of paint or other materials due to ultraviolet light.

HOW TO OBTAIN SERVICE

10. Authorized Husqvarna Servicing Dealer/Center. In order to obtain warranty coverage it is your responsibility (at your expense) to deliver or ship your Husqvarna unit to an authorized Husqvarna Servicing Dealer/Center and arrange for pick-up or return of your unit after the repairs have been made. If you do not know the location of your nearest authorized Husqvarna Servicing Dealer, call Husqvarna, at 1-800-487-5951 during the hours of 8:00 AM to 8:00 PM Eastern Standard Time, or visit <u>www.husqvarna.com</u>. Should you require assistance or have questions concerning this Limited Warranty, you may contact us at 800-487-5951 (US) or 800-805-5523 (Canada) during the hours of 8:00 AM to 8:00 PM Eastern Standard Time or contact us through the web at www.husqvarna.com_

11. **Documentation Required.** You must maintain and present Proof of purchase (including date, product model and, if applicable, engine serial number) to an authorized Husqvarna Servicing Dealer for warranty service under this Limited Warranty. Proof of purchase rests solely with you. Husqvarna encourages you to register your product online at <u>www.usa.husqvarna.com</u> (US & Canada) to help ensure, among other things, that you can be notified of important product information. However, registering your product is not a condition of warranty service.

Husqvarna Professional Products, NA, Inc. 9335 Harris Corners Parkway, Suite 500, Charlotte, NC28269

Consumer Wi	Consumer Wheeled Limited Warranty Chart 2012		Exhibit A
Product/Component	Consumer (personal, household use only)	Commercial (any commercial, professional, institutional, agricultural, or income producing use, other than Rental Use)	Rental (any rental usage)
Riding Lawn Tractors:			
Frame, Chassis, Front Axle	5 Years	No Warranty	No Warranty
Engine*	*	*	*
Transmission (if made by Husqvarna/Peerless)	3 Years	No Warranty	No Warranty
Transmission (if third party)**	**	**	**
XLS Models only - stamped deck shell. Armor			
Protected Limited Warranty	10 Years	No Warranty	No Warrantv
Fabricated Deck shell. Limited Lifetime Warranty	***	No Warranty	No Warranty
Battery	1 Year Pro-rated	No Warranty	No Warranty
Other Non-Expendable Components	3 Years	No Warranty	No Warranty
Residential Zero Turn Mowers (RZ Only)			ite traitaity
Engine*	*	*	*
Transmission **	**	No Warranty	No Warranty
		No Wallanty	No wananty
RZ4623 (967009801 & 967009802)			
RZ5426 (967003601 & 967003602) - stamped deck			
shell. Armor Protected Limited Warranty	10 Years	No Warranty	No Warranty
Fabricated Deck shell. Limited Lifetime Warranty		No Warranty	No Warranty
Battery	1 Year Pro-rated	No Warranty	No Warranty
Other Non-Expendable Components	3 Years	No Warranty	No Warranty
Residential Zero Turn Mowers(MZ & EZ)			
Engine*	*	*	*
Transmission **	**	**	**
MZ5424S & MZ5425S (967003901 & 25021) -			
stamped deck shell. Armor Protected Limited			
Warranty	10 Years	No Warranty	No Warranty
Fabricated Deck shell. Limited Lifetime Warranty	***	No Warranty	No Warranty
Battery	1 Year Pro-rated	No Warranty	No Warranty
Other Non-Expendable Components	3 Years	1 Year	No Warranty
E475 Edger, Tillers, Snow Throwers			
Engine*	*	*	*
Other Non-Expendable Components	2 Years	90 days	90 days
Tiller Tines	***	No Warranty	No Warranty
Valk Behind Mowers, High Wheel Trimmer		into Wallanty	No Wallanty
Engine*	*	*	*
Battery	1 Year Pro-rated	No Warranty	No Warranty
Other Non-Expendable Components	3 Years	No Warranty	No Warranty
lovering Trimmers		into Waltanty	No Wallanty
Engine*	*	*	*
Other Non-Expendable Components	2 Years	1 Year	90 days
Front Mounted Deck Riders	2 reals	i feal	90 days
	*	*	*
Engine* Transmission	2 Years	No Warranty	No Warranty
Other Non-Expendable Components		No Warranty No Warranty	
	2 Years		No Warranty
Cultivators	1 Voor Dro rotod	No Warrantu	No Warranti
Battery Other Nep Expendeble Components	1 Year Pro-rated	No Warranty	No Warranty
Other Non-Expendable Components	2 Years	No Warranty	No Warranty
Pressure Washers			
Model 5525PW:	*	*	*
Engine*			
Pump	2 Years	No Warranty	No Warranty
Other Non-Expendable Components	2 Years	No Warranty	No Warranty
All other Pressure Washers (6027PW, 9032PW, 134	UPW)		*
Engine*	*	*	*
Pump	2 Years	2 Years	No Warranty
Other Non-Expendable Components	2 Years	2 Years	No Warranty

Generators				
	Engine*	*	*	*
		*2 Years (2nd Year Parts		
	Other Non-Expendable Components*	Only)	*2 Years-1365GN (2nd Year Parts Only)	No Warranty
Spreaders				

Consumer Wheeled Limited Warranty Chart 2012			Exhibit A
	Consumer (personal, household use only)	Commercial (any commercial, professional, institutional, agricultural, or	Rental (any rental usage)
Product/Component	nousenoid use only)	income producing use, other than Rental Use)	Ternar usage)
Spreader	1 Year	1 Year	1 Year
Robotic Mowers			
Robotic Mower	2 Years	90 days	90 days
Battery	1 Year	1 Year	1 Year
Parts & Accessories (if purchased)			
Accessories (e.g., grass catcher, bumper guard accessories, etc.	1 Year	No Warranty	No Warranty
Parts (e.g., belts, blades, etc.)	30 days	No Warranty	No Warranty
Parts & Accessories (if replaced in Warranty Service) Replacement parts and/or accessories provided under this Limited Warranty are warranted only for the BALANCE of the warranty period applicable to			
the part or accessory that was replaced.	See to left	See to left	See to left
	Consumer	Commercial	Rental

* See Separate Engine Manufacturer's or Manufacturer's warranty. LCT Engines on specific Snow Throwers & Tillers, warranty through Husqvarna.

** See reference 1 (b) of the warranty statement.

RZ - Two (2) Year Consumer warranty, parts & labor, with Hydro-Gear Distributor network.

EZ - One (1) Year Commercial warranty, parts & labor, with Husqvarna.

Two (2) Year Consumer warranty, parts & labor, with Hydro-Gear Distributor network.

MZ - Two (2) Year Commercial warranty, parts & labor, with Hydro-Gear Distributor network.

*** "Limited Lifetime Warranty" on Tiller tines and Fabricated Deck shell is for the life of the product or 7 (seven) years after the last date of the complete unit's final production, whichever comes first. Deck Shell replacement will be limited to a maximum of two (2) decks within the Limited Lifetime Warranty.

Armor Protected Stamped Deck Shell Example Below



Fabricated Deck Shell Example Below



Armor Protected Stamped Deck Shell Reinforced area

Stamped Deck Shell below, NOT reinforced



09/04/2012 JM